Benefits of Cryopreservation

Jonathan A. Cohen, DVM DACLAM Director, Center for Comparative Medicine and Surgery

Cryopreservation: Life FAR below zero

- Embryos, sperm, ovaries can be successfully cryopreserved
- ▶ -196° C: Cells remain viable
- Used successfully for 30+ years
- "Freezes" colonies in time



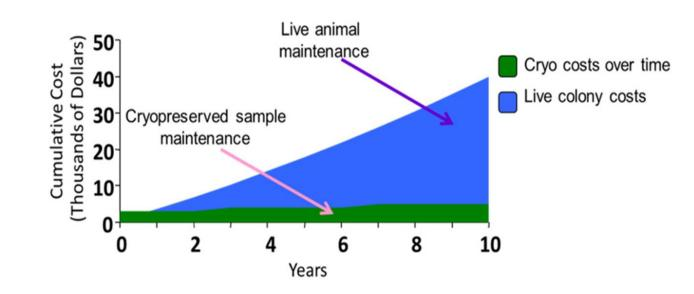




Benefits of Cryopreservation: Reduction in Cost

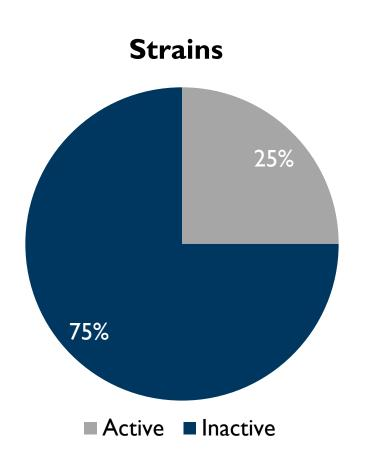
- Per diem
- Genotyping
- Colony management
- Overhead
- Space

Cost-benefit of freezing down low use strains





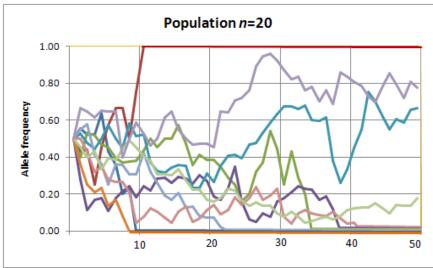
Impact of "archival strains"




- 75% of strains at most institutions are not actively used
- ▶ \$6,000-\$8,000 to maintain a colony for a year.

Benefits of Cryopreservation: Safeguards against genetic drift/Breeding Contamination







Cryopreservation: Making distribution easier

- Maintains availability
- Easier to ship
- Reduces
 - Maintenance costs
 - importation time
 - relocation costs







Benefits of Cryopreservation: Reduction in Recovery Risk



Cost of Disasters

- ▶ \$100,000 the cost to develop a single genetically engineered mouse strain
- ▶ 6 to 18 months the time to develop a genetically engineered mouse strain
- ▶ \$6,000 the minimum yearly cost to maintain a genetically engineered strain
- Immeasurable the scientific discoveries that hinge upon the availability of these mice



How do I participate?

- Visit the Mouse Genetics and Gene Targeting CoRE Facility website for more information:
 - https://icahn.mssm.edu/research/portal/resources/deans-cores/mouse-genetics-and-gene-targeting
- Speak to your CCMS Facility Veterinarian or Facility Supervisor for guidance

